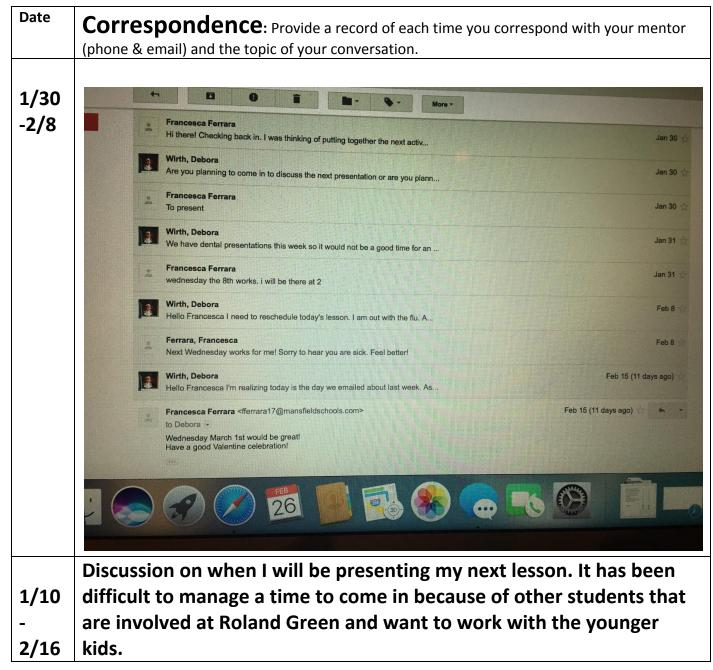
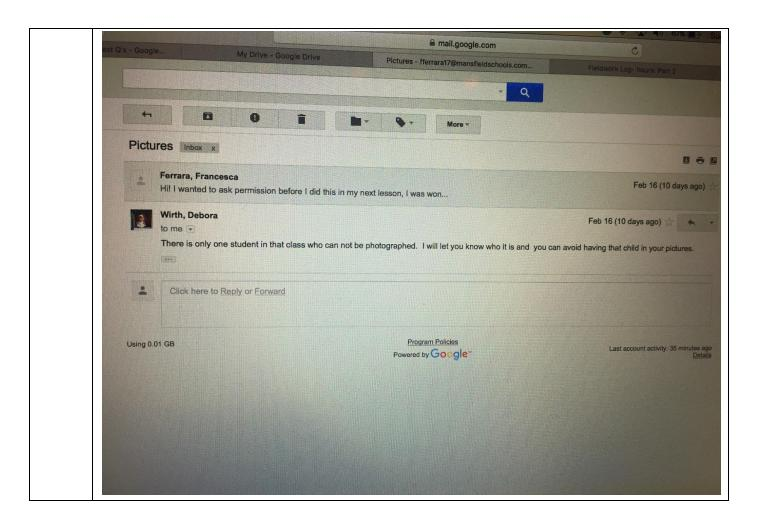
Fieldwork Time Log

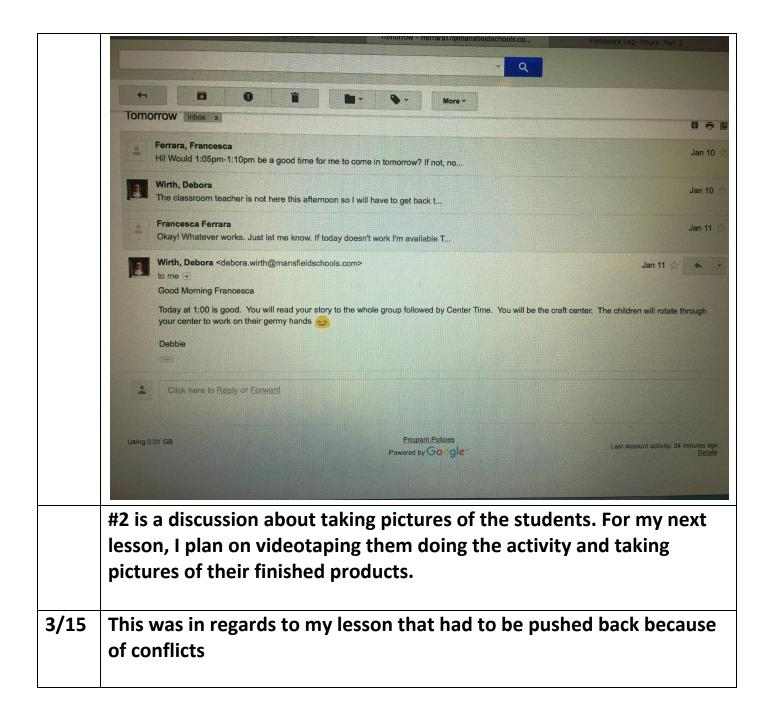
Student's Name: Francesca Ferrara Fieldwork Project: Activities at

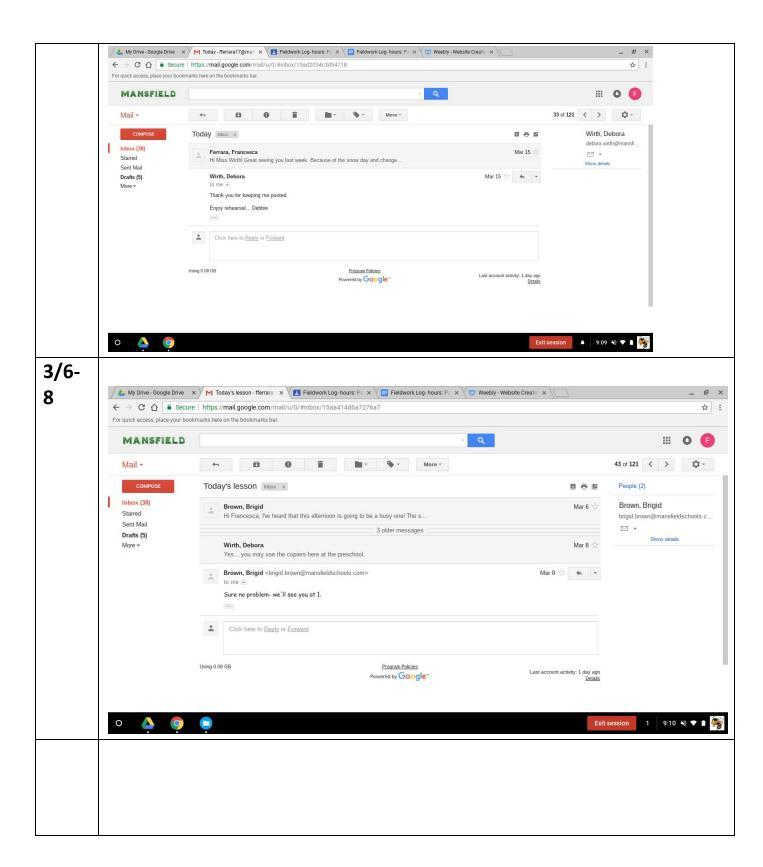
Roland Green

Mentor's Name: Debora Wirth









Date	Fieldwork with your Mentor: Provide a description of all work completed under the direct guidance of your mentor.	Number of Hours
9/11	Roland Green 1-2pm meet and tour around school. Next we discussed about my major and schools I would be applying to.	1
10/31	Roland green 1-215pm to observe in on a class and participate in lessons. We did a halloween lesson by cutting paper and creating them into pumpkins. We then had circle time on the rug and sang songs together. Lastly, we went on a bathroom break.	1.15
11/22	Did my last observation. We started with finishing up different stations like making trees for each season. Or they were spelling on a white board. We had discussions at circle time. Then we went outside and ran around on the playground.	1
12/5	from 2-3 I did my first lesson. This consisted of 30 minutes of circle time which was answering questions about hand washing and my presenting a video to them showing an example of it. Next, we spent 30 minutes of me showing them glitter and pretending they are germs	1

	and passing it around from hand to hand. This then led to walking to the bathroom and washing hands	
1/11	From 2-3 I did a 2nd lesson on germs. 30 minutes started with us singing a song and then moving to activity time. During the activity, students traced their hands and glued germs to one of their hands and labeled it "before washing" and on the second hand, they pasted only one germ and wrote "after washing" above. After this, they wrote their names on the sheet and placed it in their backpacks to take home. At the end of the day, we took a final bathroom break and washed our hands.	1
2/12	My mentor and I shared multiple conversations on different types of sections I can cover with the kids. After Nutrition, ideas were brought about of possibly doing growth and development, consumer health, disease prevention, mental health and much more. These examples we discussed in detail.	1
3/6	From 2-3 I did activity time with the kids. We talked about different animals and where they live/what they eat. I then sat and observed the teachers lessons and we had circle time.	1
3/8	From 2-3 we did a lesson on nutrition. We took sheets of paper and labeled each side "good" or "bad" and then the kids identified each food and why it was good for you or vice versa. This was a very fun lesson because they were focused and interested in what we were doing. They had very insightful questions and comments.	

Total Hours	
--------------------	--

Date	Independent Fieldwork: Provide a description of all fieldwork you	Number
	complete independently.	of Hours
	https://docs.google.com/a/mansfieldschools.com/presentation/d/1V-mQ	40
	1p39KqRLLpLcX2BdQ4FhbHFvuUbil2W7oPyzMHs/edit?usp=sharing	minute
10/24	A google slide I created of the first 3 activities I am going to do with the	S
	kids. I emailed this to my mentor for feedback.	
11/3	http://kidshealth.org/en/kids/grow/ a link i read through about project	30
		minute
		S
10/30	https://www.youtube.com/watch?v=ghLkwSlWSXw video i'm going to	20
	show the kids	minute
		S
11/1	I prepared my first activity for the children which is printed out hands on a	30
	sheet of paper and unwashed hands will be on the right where they will	minute
	draw multiple different colored germs. On the left sided hand will be a	
	washed hand and they will be instructed to draw a less amount of germs	S
	to show the difference in what soap and water cleans off.	
12/10	I have printed and organized my next lesson. I looked up songs for germs	1 hr
	and printed out different colored germs and printed pictures of hands to	
10/10	bring into class	
12/12	In preparing for lessons to come, i began to research about children	1 hr
	nutrition and took notes about ideas Miss. Wirth sent me. This nutritional	
	section had multiple videos on good foods and what type of foods we eat	
	for breakfast and dinner. This would be a very beneficial lesson.	
1/9	Preparing for my last germ lesson, I spent time cutting and going over the	1 hr
	song and getting prepared on a slide to present to the children. I cut 3	
	pages worth of pictures for the 15+ kids in the class.	
2/25	Matched videos on how to talk about good and had foods with the age	_
2/25	Watched videos on how to talk about good and bad foods with the age	1 hr
	level I am working with. I started to brainstorm ideas on how to	
2/25	I prepared a google slide on a new nutrition lesson to send Miss. Wirth. Also	1 hr
_, _5	I added the online game I would be presenting so that she was able to see	T 111
	what that looks like and if it would be appropriate for their age level.	
	which we are also are also we are also we will also we wi	
	·	

Г		
	Total Hours	
	Fieldwork Log: Progress Report Rubric	
	npletion of 20 hours of fieldwork under the guidance of a mentor is a required component of the ALP. Students cann y complete ALP without having fulfilled this requirement.	iot
Successium	y complete ALF without having furnied this requirement.	
The follow	ing rubric is an assessment not of your fieldwork but of your fieldwork log and its contents.	
Correspondence		
Students has included a record of all correspondence with their mentor since their last fieldwork log submission.		
		5
Fieldwork	with Mentor	
Dates		5
	y in the log includes the specific date that the hours were logged. All dates are current and include all	1_
fieldwork	since the last fieldwork log submission.	5
Hours		5
	y in the log lists how much time you dedicated to your fieldwork during those individual dates. Hours	
are included for all fieldwork completed since the last log submission.		
Description		15
	y includes a detailed description of all aspect the project that were worked on during each individual criptions are included for all fieldwork since the last fieldwork log submission.	15
date. Des	criptions are included for all fieldwork since the last fieldwork log submission.	
Independ	ent Fieldwork	
Dates		5
	y in the log includes the specific date that the hours were logged. All dates are current and include all	
tieldwork	since the last fieldwork log submission.	5
Hours		5
110413		

Each entry in the log lists how much time you dedicated to your fieldwork during those individual dates. Hours	5
are included for all fieldwork completed since the last log submission.	
Descriptions	15
Each entry includes a detailed description of all aspect the project that were worked on during each individual	15
date. Descriptions are included for all fieldwork since the last fieldwork log submission.	

Overall progress toward end project	Exemplary	Acceptable	Making Progress	Limited Progress
Student is making acceptable progress toward the mid year goal of 8 hours work on their project.		X		

^{*}Late assignments will be penalized 5% per day late).

Comments:

Points Received: $_{---}55/55$